How to Create an NYC.ID

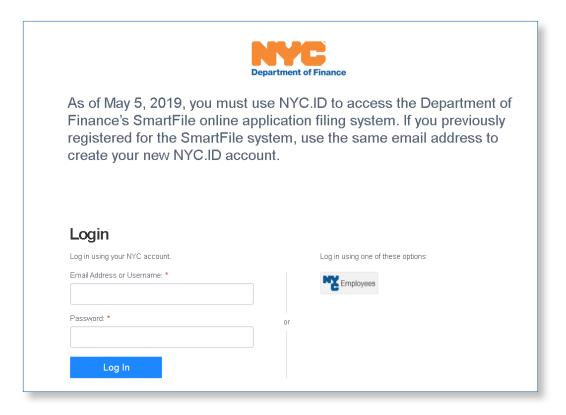


How to Create an NYC.ID

Visit the appropriate webpage for the benefit ١. you are renewing

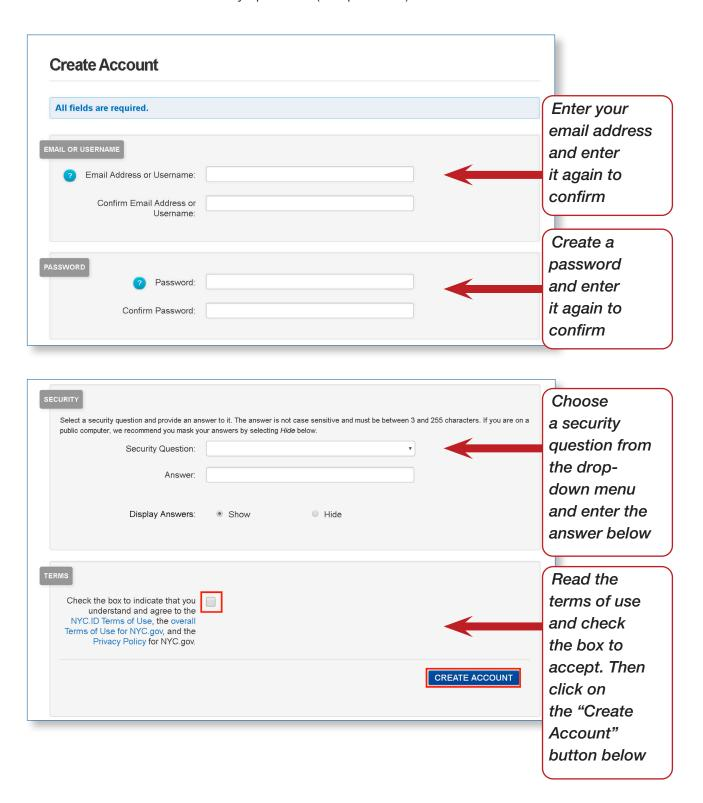
- www.nyc.gov/cep
- www.nyc.gov/crp
- www.nyc.gov/filenfp
- www.nyc.gov/fileicip
- www.nyc.gov/fileicap

You will need to log in with your NYC.ID. If you do not have an NYC.ID, click "Create Account" to begin.



П. **Enter your information**

To create your account, enter your contact information and create a password. You will also be asked to set a security question (not pictured).



III. Check your email

After you have entered your information you will see this screen. You will need to check your email and click on the link we sent you to finish creating your account.



As of May 5, 2019, you must use NYC.ID to access the Department of Finance's SmartFile online application filing system. If you previously registered for the SmartFile system, use the same email address to create your new NYC.ID account.

Confirmation Email Sent

Welcome! Your account was created. You cannot log in until your email address is confirmed. To confirm your email address, click on the link in the email that was sent to you. If you have not received the email, check your spam/junk folder.

Open your email and click the link.

donotreply@doit... Mon, Oct 5, 10:42 AM (8 days ago)



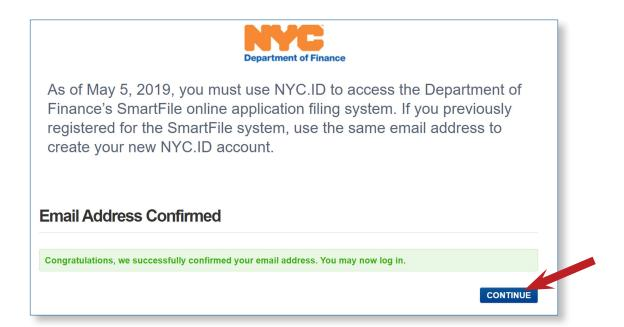
To activate your account, either click on the link below or copy-and-paste the URL into the address bar of a browser.

https://mstwvw-dofptsv3.csc.nycnet/EFrieQA/Pub/Account/ActivateAccount? id=58b8b8ac-de7f-4c0b-8cfd-08faad826ad2&ReturnUrl=

If you did not initiate this registration, simply ignore this email. No further action is required.

IV. Proceed to renew your benefits

After clicking the link in your email, you will be taken to a confirmation screen. From here, you can click "Continue" to log in and renew your exemption or abatement.



Department of Finance

