### Correctional Health Services

CHS Access Report: August 2019

Version: 2/25/2020



### | Correctional Health Services

### I. Table of Content

### Contents

l.	Table of Content
II.	Data Dictionary
	Summary Data
	AMKC
V.	BKDC
VI.	EMTC
VII.	GRVC
	HOJC
	MDC
٧.	NIC 1
х.	NIC
XI.	OBCC
XII.	RMSC
XIII.	RNDC1
	VCBC
ΛV.	WF

### II. Data Dictionary

1	CHS Intakes (New Jail Admissions)	Definition
1.1	Completed CHS Intakes	Number of new jail admission intake encounters completed by CHS providers
1.2	Average time to completion once known to CHS (hours)	Number of hours between check-in by DOC and check-out by CHS for completed intake encounters (1.1)

2	Referrals made to mental health service	Definition
2.1	Referrals made to mental health service	All book and cases with an initial referral to mental health in reporting month. Facility-specific reports reference the housing facility at the time of
2.1	Referrals made to mental health service	the mental health referral was made.
2.2	Referrals seen within 72 hours	For all book and cases where an initial referral to mental health occurs in reporting month (2.1), total number of book and cases who had a mental
2.2		health intake or psychiatric assessment where encounter date was <=72 hours from referral date.
2.3	Percent seen within 72 hours	2.2 divided by 2.1

		Scheduled services by discipline with outcomes	Definition
			-Shows direct, scheduled service encounters, total overall and by discipline, and disaggregates by outcome category recorded (N, %). Excludes encounters scheduled for discharged patients.
3	3		-Specialty Clinic-On-Island encounters are for the following specialties: Audiology, Cardiology, Dermatology, Dialysis, ENT, Gynecology, Hand Specialist, ID Specialist, Nephrology, Neurology, Optometry, Orthopedic, Podiatry, Post Partum, Pre-Natal, Rehab Physical Therapy, Reproduction, Surgery
			-Specialty Clinic-Off-Island encounters are for the following specialties: Audiology, Breast, Cardiology, Cardiovascular, Chest, Dermatology, Endocrinology, ENT, Gastroenterology, General Surgery, Gynecology, Hand, Hematology, ID/Virology, Neurosurgery, Oncology, Ophthalmology, Oral Surgery, Orthopedic, Pain Management, Plastic Surgery, Podiatry, Renal, Rheumatology, Trauma, Urology, Vascular

4	Outcome Metrics	Definition
4.1	Percent completed	Sum of scheduled service outcomes "Seen" and "Refused & Verified" divided by "Total Scheduled Services"

5	Unscheduled Services	Definition
5.1	Sick call completed	Number of sick call encounters completed by CHS

### Summary Data

1	CHS Intakes (New Jail Admission)	n
1.1	Completed CHS Intakes	2308
1.2	Average time to completion once known to CHS (hours)	7.1

2	Referrals made to mental health services	n
2.1	Referrals made to mental health services	637
2.2	Referrals seen within 72 hours	513
2.3	% seen within 72 hours	81%

	Scheduled Services	Me	dical	Nur	sing	Mental	Health	Reentry	Services		il/Oral gery	l ' '	Clinic - On and	•	y Clinic - sland	Substa	nce Use	To	tal
	Service Outcomes	N	%	N	%	N	%	N	%	N	%	N	%	N	%	N	%	N	%
	Seen	2854	64%	19767	84%	10751	70%	4064	81%	656	43%	1582	57%	264	39%	2105	93%	42043	76%
3	Refused & Verified	554	12%	951	4%	890	6%	133	3%	312	21%	428	16%	158	24%	3	0%	3429	6%
	Not Produced	1001	22%	2718	12%	3255	21%	808	16%	534	35%	707	26%	229	34%	150	7%	9402	17%
	Rescheduled by CHS	82	2%	15	0%	554	4%	6	0%	8	1%	39	1%	18	3%	6	0%	728	1%
	Rescheduled by Hospital	N/A	N/A	N/A	N/A	N/A	N/A	N/A	N/A	N/A	N/A	N/A	N/A	2	0%	N/A	N/A	2	0%
	Total Scheduled Services	4491	100%	23451	100%	15450	100%	5011	100%	1510	100%	2756	100%	671	100%	2264	100%	55604	100%

4	Outcome Metrics	Medical	Nursing	Mental Health	Reentry Services	Dental/Oral Surgery	Specialty Clinic - On Island	Specialty Clinic - Off Island	Substance Use	Total
4.3	Percent completed	76%	88%	75%	84%	64%	73%	63%	93%	82%

5	Unscheduled Services	N
5.1	Sick Call Completed	8744

### IV. AMKC

1	CHS Intakes (New Jail Admission)	n
1.1	Completed CHS Intakes	440
1.2	Average time to completion once known to CHS (hours)	9.7

2	Referrals made to mental health services	n
2.1	Referrals made to mental health services	222
2.2	Referrals seen within 72 hours	181
2.3	% seen within 72 hours	82%

	Scheduled Services	Medical		Nursing		Mental Health		Reentry Services		Dental/Oral Surgery		Specialty Clinic - On Island		n Specialty Clinic - Off Island		Substance Use		Total			
	Service Outcomes	N	%	N	%	N	%	N	%	N	%	N	%	N	%	N	%	N	%		
١.	Seen	563	55%	6083	79%	3637	73%	1439	79%	140	45%	336	59%	On Summary Page.				1496	91%	13694	76%
3	Refused & Verified	104	10%	444	6%	163	3%	50	3%	57	18%	88	16%			0	0%	906	5%		
	Not Produced	340	33%	1170	15%	1068	21%	336	18%	115	37%	137	24%			141	9%	3307	18%		
	Rescheduled by CHS	13	1%	3	0%	126	3%	2	0%	1	0%	6	1%			0	0%	151	1%		
	Rescheduled by Hospital	N/A	N/A	N/A	N/A	N/A	N/A	N/A	N/A	N/A	N/A	N/A	N/A			N/A	N/A	0	0%		
	Total Scheduled Services	1020	100%	7700	100%	4994	100%	1827	100%	313	100%	567	100%			1637	100%	18058	100%		

4	Outcome Metrics	Medical	Nursing	Mental Health	Reentry Services	Dental/Oral Surgery	Specialty Clinic - On Island	Specialty Clinic - Off Island	Substance Use	Total
4.1	1 Percent completed	65%	85%	76%	81%	63%	75%	N/A	91%	81%

5	Unscheduled Services	N
5.1	Sick Call Completed	2203

### V. BKDC

1	CHS Intakes (New Jail Admission)	n
1.1	Completed CHS Intakes	451
1.2	Average time to completion once known to CHS (hours)	5.5

2	Referrals made to mental health services	n
2.1	Referrals made to mental health services	70
2.2	Referrals seen within 72 hours	64
2.3	% seen within 72 hours	91%

	Scheduled Services	Me	Medical		Nursing		Mental Health		Reentry Services		Dental/Oral Surgery		Specialty Clinic - On Island		Specialty Clinic - Off Island		Substance Use		Total		
	Service Outcomes	N	%	N	%	N	%	N	%	N	%	N	%	N	%	N	%	N	%		
١.	Seen	305	61%	1775	84%	900	63%	364	77%	62	38%	102	53%	On Summary Page.				51	93%	3559	72%
3	Refused & Verified	83	16%	41	2%	106	7%	17	4%	33	20%	47	24%			1	2%	328	7%		
	Not Produced	97	19%	292	14%	366	26%	94	20%	68	42%	42	22%			1	2%	960	19%		
	Rescheduled by CHS	19	4%	2	0%	55	4%	0	0%	0	0%	2	1%			2	4%	80	2%		
	Rescheduled by Hospital	N/A	N/A	N/A	N/A	N/A	N/A	N/A	N/A	N/A	N/A	N/A	N/A			N/A	N/A	0	0%		
	Total Scheduled Services	504	100%	2110	100%	1427	100%	475	100%	163	100%	193	100%			55	100%	4927	100%		

4	Outcome Metrics	Medical	Nursing	Mental Health	Reentry Services	Dental/Oral Surgery	Specialty Clinic - On Island	Specialty Clinic - Off Island	Substance Use	Total
4.1	Percent completed	77%	86%	70%	80%	58%	77%	N/A	95%	79%

5	Unscheduled Services	N
5.1	Sick Call Completed	945

### VI. EMTC

1	CHS Intakes (New Jail Admission)	n
1.1	Completed CHS Intakes	81
	Average time to completion once known to CHS (hours)	15.9

2	Referrals made to mental health services	n
2.1	Referrals made to mental health services	18
2.2	Referrals seen within 72 hours	10
2.3	% seen within 72 hours	56%

	Scheduled Services	Me	Medical		Nursing		Mental Health		Reentry Services		Dental/Oral Surgery		Specialty Clinic - On Island		Specialty Clinic - Off Island		Substance Use		tal		
	Service Outcomes	N	%	N	%	N	%	N	%	N	%	N	%	N	%	N	%	N	%		
_	Seen	120	67%	998	91%	317	58%	306	83%	47	59%	97	67%	On Summary Page.				80	100%	1965	79%
3	Refused & Verified	33	19%	33	3%	55	10%	11	3%	11	14%	20	14%			0	0%	163	7%		
	Not Produced	22	12%	64	6%	96	18%	50	14%	22	28%	28	19%			0	0%	282	11%		
	Rescheduled by CHS	3	2%	0	0%	79	14%	0	0%	0	0%	0	0%			0	0%	82	3%		
	Rescheduled by Hospital	N/A	N/A	N/A	N/A	N/A	N/A	N/A	N/A	N/A	N/A	N/A	N/A			N/A	N/A	0	0%		
	Total Scheduled Services	178	100%	1095	100%	547	100%	367	100%	80	100%	145	100%			80	100%	2492	100%		

4	Outcome Metrics	Medical	Nursing	Mental Health	Reentry Services	Dental/Oral Surgery	Specialty Clinic - On Island	Specialty Clinic - Off Island	Substance Use	Total
4.3	Percent completed	86%	94%	68%	86%	73%	81%	N/A	100%	85%

5	Unscheduled Services	N
5.1	Sick Call Completed	406

### VII. GRVC

1	CHS Intakes (New Jail Admission)	n
	Completed CHS Intakes	0
1.2	Average time to completion once known to CHS (hours)	0.0

2	Referrals made to mental health services	n
2.1	Referrals made to mental health services	8
2.2	Referrals seen within 72 hours	5
2.3	% seen within 72 hours	63%

	Scheduled Services	Me	Medical		Nursing		Mental Health		Reentry Services		Dental/Oral Surgery		Specialty Clinic - On Island		y Clinic - sland	Substance Use		Total			
	Service Outcomes	N	%	N	%	N	%	N	%	N	%	N	%	N	%	N	%	N	%		
	Seen	84	49%	484	71%	555	76%	81	81%	21	28%	35	39%	On Summary Page.				9	82%	1269	68%
3	Refused & Verified	30	18%	22	3%	22	3%	0	0%	15	20%	14	16%			0	0%	103	6%		
	Not Produced	51	30%	174	26%	134	18%	19	19%	38	51%	36	40%			2	18%	454	24%		
	Rescheduled by CHS	5	3%	0	0%	21	3%	0	0%	1	1%	4	4%			0	0%	31	2%		
	Rescheduled by Hospital	N/A	N/A	N/A	N/A	N/A	N/A	N/A	N/A	N/A	N/A	N/A	N/A			N/A	N/A	0	0%		
	Total Scheduled Services	170	100%	680	100%	732	100%	100	100%	75	100%	89	100%			11	100%	1857	100%		

4	Outcome Metrics	Medical	Nursing	Mental Health	Reentry Services	Dental/Oral Surgery	Specialty Clinic - On Island	Specialty Clinic - Off Island	Substance Use	Total
4.	Percent completed	67%	74%	79%	81%	48%	55%	N/A	82%	74%

5	Unscheduled Services	N
5.1	Sick Call Completed	437

### VIII. HOJC

1	CHS Intakes (New Jail Admission)	n
	Completed CHS Intakes	25
1.2	Average time to completion once known to CHS (hours)	15.9

2	Referrals made to mental health services	n
2.1	Referrals made to mental health services	11
2.2	Referrals seen within 72 hours	0
2.3	% seen within 72 hours	0%

	Scheduled Services	Me	dical	Nur	sing	Menta	l Health	Reentry	Services		al/Oral gery	Specialty Isl	Clinic - On and	-	y Clinic - sland	Substar	nce Use	То	tal		
	Service Outcomes	N	%	N	%	N	%	N	%	N	%	N	%	N	%	N	%	N	%		
	Seen	87	92%	33	66%	326	88%	232	100%	20	65%	4	33%	On Summary Page				0	0	702	89%
3	Refused & Verified	5	5%	3	6%	6	2%	0	0%	3	10%	1	8%			0	0	18	2%		
	Not Produced	3	3%	14	28%	35	9%	0	0%	8	26%	7	58%			0	0	67	8%		
	Rescheduled by CHS	0	0%	0	0%	3	1%	0	0%	0	0%	0	0%			0	0	3	0%		
	Rescheduled by Hospital	N/A	N/A	N/A	N/A	N/A	N/A	N/A	N/A	N/A	N/A	N/A	N/A			N/A	N/A	0	0%		
	Total Scheduled Services	95	100%	50	100%	370	100%	232	100%	31	100%	12	100%			0	0%	790	100%		

4	Outcome Metrics	Medical	Nursing	Mental Health	Reentry Services	Dental/Oral Surgery	Specialty Clinic - On Island	Specialty Clinic - Off Island	Substance Use	Total
4.	Percent completed	97%	72%	90%	100%	74%	42%	N/A		91%

5	Unscheduled Services	N
5.1	Sick Call Completed	111

### IX. MDC

1	CHS Intakes (New Jail Admission)	n
1.1	Completed CHS Intakes	475
	Average time to completion once known to CHS (hours)	4.6

2	Referrals made to mental health services	n
2.1	Referrals made to mental health services	69
2.2	Referrals seen within 72 hours	39
2.3	% seen within 72 hours	57%

	Scheduled Services	Me	dical	Nur	sing	Mental	l Health	Reentry	Services		al/Oral gery	1 -	Clinic - On and		y Clinic - sland	Substa	nce Use	То	tal
	Service Outcomes	N	%	N	%	N	%	N	%	N	%	N	%	N	%	N	%	N	%
_	Seen	353	69%	2801	84%	1100	65%	383	76%	64	37%	163	50%			73	95%	4937	75%
3	Refused & Verified	66	13%	137	4%	108	6%	20	4%	26	15%	63	20%			0	0%	420	6%
	Not Produced	82	16%	379	11%	400	24%	100	20%	83	48%	88	27%	On Summary Page.		4	5%	1136	17%
	Rescheduled by CHS	8	2%	3	0%	83	5%	0	0%	1	1%	9	3%	On Sumir	lary Page.	0	0%	104	2%
	Rescheduled by Hospital	N/A	N/A	N/A	N/A	N/A	N/A	N/A	N/A	N/A	N/A	N/A	N/A			N/A	N/A	0	0%
	Total Scheduled Services	509	100%	3320	100%	1691	100%	503	100%	174	100%	323	100%			77	100%	6597	100%

4	Outcome Metrics	Medical	Nursing	Mental Health	Reentry Services	Dental/Oral Surgery	Specialty Clinic - On Island	Specialty Clinic - Off Island	Substance Use	Total
4.1	Percent completed	82%	88%	71%	80%	52%	70%	N/A	95%	81%

5	Unscheduled Services	N
5.1	Sick Call Completed	1149

### X. NIC

1	CHS Intakes (New Jail Admission)	n
	Completed CHS Intakes	0
1.2	Average time to completion once known to CHS (hours)	0.0

2	Referrals made to mental health services	n
2.1	Referrals made to mental health services	4
2.2	Referrals seen within 72 hours	4
2.3	% seen within 72 hours	100%

	Scheduled Services	Med	dical	Nur	sing	Menta	l Health	Reentry	Services	Denta Sur	l/Oral gery	Specialty Isla	Clinic - On and	-	y Clinic - sland	Substar	nce Use	To	tal
	Service Outcomes	N	%	N	%	N	%	N	%	N	%	N	%	N	%	N	%	N	%
	Seen	62	69%	1296	98%	122	89%	18	60%	11	58%	84	73%	On Summary Page.		4	67%	1597	93%
3	Refused & Verified	15	17%	11	1%	2	1%	0	0%	7	37%	8	7%			0	0%	43	2%
	Not Produced	10	11%	21	2%	9	7%	12	40%	1	5%	20	17%			0	0%	73	4%
	Rescheduled by CHS	3	3%	0	0%	4	3%	0	0%	0	0%	3	3%			2	33%	12	1%
	Rescheduled by Hospital	N/A	N/A	N/A	N/A	N/A	N/A	N/A	N/A	N/A	N/A	N/A	N/A			N/A	N/A	0	0%
	Total Scheduled Services	90	100%	1328	100%	137	100%	30	100%	19	100%	115	100%			6	100%	1725	100%

4	Outcome Metrics	Medical	Nursing	Mental Health	Reentry Services	Dental/Oral Surgery	Specialty Clinic - On Island	Specialty Clinic - Off Island	Substance Use	Total
4.1	Percent completed	86%	98%	91%	60%	95%	80%	N/A	67%	95%

5	Unscheduled Services	N
5.1	Sick Call Completed	179

### XI. OBCC

1	CHS Intakes (New Jail Admission)	n
1.1	Completed CHS Intakes	0
1.2	Average time to completion once known to CHS (hours)	0.0

2	Referrals made to mental health services	n
2.1	Referrals made to mental health services	14
2.2	Referrals seen within 72 hours	9
2.3	% seen within 72 hours	64%

	Scheduled Services	Me	dical	Nur	rsing	Menta	l Health	Reentry	Services		Dental/Oral S Surgery				Specialty Clinic - On Island		y Clinic - sland	Substance Use		Total	
	Service Outcomes	N	%	N	%	N	%	N	%	N	%	N	%	N	%	N	%	N	%		
	Seen	106	51%	647	89%	572	72%	88	73%	44	48%	52	49%	% On Summary Page.				6	100%	1515	74%
3	Refused & Verified	26	13%	25	3%	24	3%	4	3%	22	24%	21	20%			0	0%	122	6%		
	Not Produced	60	29%	59	8%	166	21%	28	23%	26	28%	30	28%			0	0%	369	18%		
	Rescheduled by CHS	14	7%	0	0%	34	4%	0	0%	0	0%	4	4%			0	0%	52	3%		
	Rescheduled by Hospital	N/A	N/A	N/A	N/A	N/A	N/A	N/A	N/A	N/A	N/A	N/A	N/A			N/A	N/A	0	0%		
	Total Scheduled Services	206	100%	731	100%	796	100%	120	100%	92	100%	107	100%			6	100%	2058	100%		

4	Outcome Metrics	Medical	Nursing	Mental Health	Reentry Services	Dental/Oral Surgery	Specialty Clinic - On Island	Specialty Clinic - Off Island	Substance Use	Total
4.1	Percent completed	64%	92%	75%	77%	72%	68%	N/A	100%	80%

	5	Unscheduled Services	N
5	.1	Sick Call Completed	481

### XII. RMSC

1	CHS Intakes (New Jail Admission)	n
1.1	Completed CHS Intakes	200
1.2	Average time to completion once known to CHS (hours)	10.1

2	Referrals made to mental health services	n
2.1	Referrals made to mental health services	104
2.2	Referrals seen within 72 hours	101
2.3	% seen within 72 hours	97%

	Scheduled Services	Me	dical	Nur	rsing	Menta	l Health	Reentry	Services		Dental/Oral S Surgery		Clinic - On and	Specialty Clinic - Off Island		Substa	ince Use T		tal
	Service Outcomes	N	%	N	%	N	%	N	%	N	%	N	%	N	%	N	%	N	%
	Seen	698	68%	2256	86%	1544	78%	523	86%	104	47%	508	60%			236	99%	5869	78%
3	Refused & Verified	100	10%	103	4%	154	8%	7	1%	52	24%	105	12%	On Summary Page.		1	0%	522	7%
	Not Produced	223	22%	248	9%	252	13%	76	12%	62	28%	229	27%			0	0%	1090	14%
	Rescheduled by CHS	9	1%	5	0%	25	1%	4	1%	2	1%	6	1%			2	1%	53	1%
	Rescheduled by Hospital	N/A	N/A	N/A	N/A	N/A	N/A	N/A	N/A	N/A	N/A	N/A	N/A			N/A	N/A	0	0%
	Total Scheduled Services	1030	100%	2612	100%	1975	100%	610	100%	220	100%	848	100%			239	100%	7534	100%

4	Outcome Metrics	Medical	Nursing	Mental Health	Reentry Services	Dental/Oral Surgery	Specialty Clinic - On Island	Specialty Clinic - Off Island	Substance Use	Total
4.1	Percent completed	77%	90%	86%	87%	71%	72%	N/A	99%	85%

5	Unscheduled Services	N
5.1	Sick Call Completed	1095

### XIII. RNDC

	1	CHS Intakes (New Jail Admission)	n
	1.1	Completed CHS Intakes	195
Ī		Average time to completion once known to CHS (hours)	2.8

2	Referrals made to mental health services	n
2.1	Referrals made to mental health services	43
2.2	Referrals seen within 72 hours	36
2.3	% seen within 72 hours	84%

	Scheduled Services	Me	edical	Nur	rsing	Menta	l Health	Reentry	Services		il/Oral gery		Specialty Clinic - On Island		· ·				y Clinic - sland	Substa	nce Use	То	tal
	Service Outcomes	N	%	N	%	N	%	N	%	N	%	N	%	N	%	N	%	N	%				
	Seen	165	73%	560	84%	733	50%	215	73%	66	46%	28	47%					15	94%	1782	62%		
3	Refused & Verified	17	8%	27	4%	156	11%	17	6%	41	29%	16	27%			0	0%	274	10%				
	Not Produced	41	18%	79	12%	501	34%	64	22%	34	24%	16	27%	) On Communication	1	6%	736	26%					
	Rescheduled by CHS	2	1%	0	0%	79	5%	0	0%	1	1%	0	0%	On Summary Page.		0	0%	82	3%				
	Rescheduled by Hospital	N/A	N/A	N/A	N/A	N/A	N/A	N/A	N/A	N/A	N/A	N/A	N/A			N/A	N/A	0	0%				
	Total Scheduled Services	225	100%	666	100%	1469	100%	296	100%	142	100%	60	100%			16	100%	2874	100%				

4	4 Outcome Metrics	Medical	Nursing	Mental Health	Reentry Services	Dental/Oral Surgery	Specialty Clinic - On Island	Specialty Clinic - Off Island	Substance Use	Total
4.	.1 Percent completed	81%	88%	61%	78%	75%	73%	N/A	94%	72%

5	Unscheduled Services	N
5.1	Sick Call Completed	452

### XIV. VCBC

1	CHS Intakes (New Jail Admission)	n
1.1	Completed CHS Intakes	440
1.2	Average time to completion once known to CHS (hours)	7.4

2	Referrals made to mental health services	n
2.1	Referrals made to mental health services	74
2.2	Referrals seen within 72 hours	64
2.3	% seen within 72 hours	86%

	Scheduled Services	Me	edical	Nur	rsing	Menta	l Health	Reentry	Services		il/Oral gery		Clinic - On and	Specialty Off Is		Substa	nce Use	То	tal		
	Service Outcomes	N	%	N	%	N	%	N	%	N	%	N	%	N	%	N	%	N	%		
3	Seen	300	67%	2717	90%	913	72%	409	92%	77	39%	167	57%	On Summary Page.				133	99%	4716	81%
	Refused & Verified	70	16%	96	3%	90	7%	7	2%	44	22%	45	15%			0	0%	352	6%		
	Not Produced	71	16%	218	7%	225	18%	27	6%	75	38%	74	25%			1	1%	691	12%		
	Rescheduled by CHS	6	1%	2	0%	44	3%	0	0%	2	1%	5	2%			0	0%	59	1%		
	Rescheduled by Hospital	N/A	N/A	N/A	N/A	N/A	N/A	N/A	N/A	N/A	N/A	N/A	N/A			N/A	N/A	0	0%		
	Total Scheduled Services	447	100%	3033	100%	1272	100%	443	100%	198	100%	291	100%			134	100%	5818	100%		

4	Outcome Metrics	Medical	Nursing	Mental Health	Reentry Services	Dental/Oral Surgery	Specialty Clinic - On Island	Specialty Clinic - Off Island	Substance Use	Total
4.	Percent completed	83%	93%	79%	94%	61%	73%	N/A	99%	87%

5	Unscheduled Services	N
5.1	Sick Call Completed	1239

### XV. WF

	1	CHS Intakes (New Jail Admission)	n
1		Completed CHS Intakes	1
1	2	Average time to completion once known to CHS (hours)	4.8

2	Referrals made to mental health services	n
2.1	Referrals made to mental health services	0
2.2	Referrals seen within 72 hours	0
2.3	% seen within 72 hours	0

	Scheduled Services	Med	dical	Nur	sing	Menta	l Health	Reentry	Services		al/Oral gery		Clinic - On and	-	y Clinic - sland	Substa	nce Use	То	tal
	Service Outcomes	N	%	N	%	N	%	N	%	N	%	N	%	N	%	N	%	N	%
3	Seen	11	65%	117	93%	32	80%	6	75%	0	0%	6	100%	On Summary Page.		2	67%	174	86%
	Refused & Verified	5	29%	9	7%	4	10%	0	0%	1	33%	0	0%			1	33%	20	10%
	Not Produced	1	6%	0	0%	3	8%	2	25%	2	67%	0	0%			0	0%	8	4%
	Rescheduled by CHS	0	0%	0	0%	1	3%	0	0%	0	0%	0	0%			0	0%	1	0%
	Rescheduled by Hospital	N/A	N/A	N/A	N/A	N/A	N/A	N/A	N/A	N/A	N/A	N/A	N/A			N/A	N/A	0	0%
	Total Scheduled Services	17	100%	126	100%	40	100%	8	100%	3	100%	6	100%			3	100%	203	100%

4	Outcome Metrics	Medical	Nursing	Mental Health	Reentry Services	Dental/Oral Surgery	Specialty Clinic - On Island	Specialty Clinic - Off Island	Substance Use	Total
4.	1 Percent completed	94%	100%	90%	75%	33%	100%	N/A	100%	96%

5	Unscheduled Services	N
5.1	Sick Call Completed	47

### Correctional Health Services

CHS Access Report: September 2019

Version: 2/25/2020



### | Correctional Health Services

### I. Table of Content

### Contents

I.	Table of Content	2
II.	Data Dictionary	
III.	Summary Data	4
IV.	AMKC	
		6
	BKDC	
	EMTC	
VII.	GRVC	8
VIII.	HOJC	9
IX.	MDC	10
Χ.	NIC	11
XI.	OBCC	12
	RMSC	13
	RNDC	14
	VCBC	11
	WF	14
Х۷.	Wr	Т

### II. Data Dictionary

1	CHS Intakes (New Jail Admissions)	Definition
1.1	Completed CHS Intakes	Number of new jail admission intake encounters completed by CHS providers
1.2	Average time to completion once known to CHS (hours)	Number of hours between check-in by DOC and check-out by CHS for completed intake encounters (1.1)

2	Referrals made to mental health service	Definition
2.1	Referrals made to mental health service	All book and cases with an initial referral to mental health in reporting month. Facility-specific reports reference the housing facility at the time of
2.1	Referrals made to mental health service	the mental health referral was made.
2.2	Referrals seen within 12 hours	For all book and cases where an initial referral to mental health occurs in reporting month (2.1), total number of book and cases who had a mental
2.2		health intake or psychiatric assessment where encounter date was <=72 hours from referral date.
2.3	Percent seen within 72 hours	2.2 divided by 2.1

		Scheduled services by discipline with outcomes	Definition
3			-Shows direct, scheduled service encounters, total overall and by discipline, and disaggregates by outcome category recorded (N, %). Excludes encounters scheduled for discharged patients.
	3		-Specialty Clinic-On-Island encounters are for the following specialties: Audiology, Cardiology, Dermatology, Dialysis, ENT, Gynecology, Hand Specialist, ID Specialist, Nephrology, Neurology, Optometry, Orthopedic, Podiatry, Post Partum, Pre-Natal, Rehab Physical Therapy, Reproduction, Surgery
			-Specialty Clinic-Off-Island encounters are for the following specialties: Audiology, Breast, Cardiology, Cardiovascular, Chest, Dermatology, Endocrinology, ENT, Gastroenterology, General Surgery, Gynecology, Hand, Hematology, ID/Virology, Neurosurgery, Oncology, Ophthalmology, Oral Surgery, Orthopedic, Pain Management, Plastic Surgery, Podiatry, Renal, Rheumatology, Trauma, Urology, Vascular

4	Outcome Metrics	Definition
4.1	Percent completed	Sum of scheduled service outcomes "Seen" and "Refused & Verified" divided by "Total Scheduled Services"

5	Unscheduled Services	Definition
5.1	Sick call completed	Number of sick call encounters completed by CHS

### Summary Data

1	CHS Intakes (New Jail Admission)	n
1.1	Completed CHS Intakes	2291
1.2	Average time to completion once known to CHS (hours)	6.8

2	Referrals made to mental health services	n
2.1	Referrals made to mental health services	498
2.2	Referrals seen within 72 hours	445
2.3	% seen within 72 hours	89%

	Scheduled Services	Med	dical	Nur	sing	Mental	Health	Reentry	Services	Denta Sur	•	Specialty (	Clinic - On ind	•	y Clinic - sland	Substa	nce Use	Tot	tal
	Service Outcomes	N	%	N	%	N	%	N	%	N	%	N	%	N	%	N	%	N	%
	Seen	3547	69%	21788	83%	13983	76%	4595	85%	1266	55%	2194	68%	237	37%	2608	96%	50218	78%
3	Refused & Verified	615	12%	1144	4%	818	4%	124	2%	329	14%	367	11%	149	23%	3	0%	3549	6%
	Not Produced	910	18%	3427	13%	3185	17%	681	13%	660	29%	631	20%	246	38%	100	4%	9840	15%
	Rescheduled by CHS	69	1%	11	0%	513	3%	2	0%	34	1%	22	1%	8	1%	1	0%	660	1%
	Rescheduled by Hospital	N/A	N/A	N/A	N/A	N/A	N/A	N/A	N/A	N/A	N/A	N/A	N/A	0	0%	N/A	N/A	0	0%
	Total Scheduled Services	5141	100%	26370	100%	18499	100%	5402	100%	2289	100%	3214	100%	640	100%	2712	100%	64267	100%

4	1 Outcome Metrics	Medical	Nursing	Mental Health	Reentry Services	Dental/Oral Surgery	Specialty Clinic - On Island	Specialty Clinic - Off Island	Substance Use	Total
4.	.1 Percent completed	81%	87%	80%	87%	70%	80%	60%	96%	84%

5	Unscheduled Services	N
5.1	Sick Call Completed	8515

### IV. AMKC

1	CHS Intakes (New Jail Admission)	n
1.1	Completed CHS Intakes	462
1.2	Average time to completion once known to CHS (hours)	7.2

2	Referrals made to mental health services	n
2.1	Referrals made to mental health services	180
2.2	Referrals seen within 72 hours	165
2.3	% seen within 72 hours	92%

	Scheduled Services	Me	dical	Nur	sing	Mental	Health	Reentry	Services	Denta Sur	•	Specialty Isla	Clinic - On and	-	y Clinic - sland	Substa	nce Use	To	tal				
	Service Outcomes	N	%	N	%	N	%	N	%	N	%	N	%	N	%	N	%	N	%				
	Seen	643	66%	5644	74%	4249	77%	1576	82%	275	57%	329	63%	% On Summary Page.						1805	95%	14521	76%
3	Refused & Verified	76	8%	400	5%	143	3%	35	2%	64	13%	42	8%			0	0%	760	4%				
	Not Produced	241	25%	1611	21%	993	18%	309	16%	128	27%	147	28%			93	5%	3522	19%				
	Rescheduled by CHS	9	1%	4	0%	156	3%	0	0%	15	3%	5	1%			0	0%	189	1%				
	Rescheduled by Hospital	N/A	N/A	N/A	N/A	N/A	N/A	N/A	N/A	N/A	N/A	N/A	N/A			N/A	N/A	0	0%				
	Total Scheduled Services	969	100%	7659	100%	5541	100%	1920	100%	482	100%	523	100%			1898	100%	18992	100%				

4	Outcome Metrics	Medical	Nursing	Mental Health	Reentry Services	Dental/Oral Surgery	Specialty Clinic - On Island	Specialty Clinic - Off Island	Substance Use	Total
4.	1 Percent completed	74%	79%	79%	84%	70%	71%	N/A	95%	80%

5	Unscheduled Services	N
5.1	Sick Call Completed	1976

### V. BKDC

1	CHS Intakes (New Jail Admission)	n
	Completed CHS Intakes	428
	Average time to completion once known to CHS (hours)	6.0

2	Referrals made to mental health services	n
2.1	Referrals made to mental health services	62
2.2	Referrals seen within 72 hours	57
2.3	% seen within 72 hours	92%

	Scheduled Services	Me	dical	Nur	sing	Mental	Health	Reentry	Services	Denta Sur	-	Specialty Isla	Clinic - On and	•	y Clinic - sland	Substa	nce Use	To	tal				
	Service Outcomes	N	%	N	%	N	%	N	%	N	%	N	%	N	%	N	%	N	%				
	Seen	189	73%	870	96%	661	69%	200	76%	35	47%	42	50%	9% L% On Summary Page.						1	100%	1998	79%
3	Refused & Verified	20	8%	13	1%	79	8%	1	0%	14	19%	33	39%			0	0%	160	6%				
	Not Produced	43	17%	25	3%	205	21%	62	24%	26	35%	9	11%			0	0%	370	15%				
	Rescheduled by CHS	7	3%	0	0%	9	1%	0	0%	0	0%	0	0%			0	0%	16	1%				
	Rescheduled by Hospital	N/A	N/A	N/A	N/A	N/A	N/A	N/A	N/A	N/A	N/A	N/A	N/A			N/A	N/A	0	0%				
	Total Scheduled Services	259	100%	908	100%	954	100%	263	100%	75	100%	84	100%			1	100%	2544	100%				

4	Outcome Metrics	Medical	Nursing	Mental Health	Reentry Services	Dental/Oral Surgery	Specialty Clinic - On Island	Specialty Clinic - Off Island	Substance Use	Total
4.	1 Percent completed	81%	97%	78%	76%	65%	89%	N/A	100%	85%

5	Unscheduled Services	N
5.1	Sick Call Completed	390

### VI. EMTC

1	CHS Intakes (New Jail Admission)	n
	Completed CHS Intakes	105
	Average time to completion once known to CHS (hours)	30.3

2	Referrals made to mental health services	n
2.1	Referrals made to mental health services	11
2.2	Referrals seen within 72 hours	8
2.3	% seen within 72 hours	73%

	Scheduled Services	Me	dical	Nur	sing	Mental	Health	Reentry	Services	Denta Sur	•	Specialty Isla	Clinic - On and	•	y Clinic - sland	Substa	nce Use	То	tal				
	Service Outcomes	N	%	N	%	N	%	N	%	N	%	N	%	N	%	N	%	N	%				
	Seen	351	72%	1693	89%	1036	68%	594	84%	131	56%	147	77%	% On Summary Page.		·				300	100%	4252	80%
3	Refused & Verified	78	16%	68	4%	115	8%	13	2%	38	16%	29	15%			0	0%	341	6%				
	Not Produced	56	12%	130	7%	170	11%	98	14%	67	28%	15	8%			0	0%	536	10%				
	Rescheduled by CHS	1	0%	1	0%	196	13%	1	0%	0	0%	0	0%			0	0%	199	4%				
	Rescheduled by Hospital	N/A	N/A	N/A	N/A	N/A	N/A	N/A	N/A	N/A	N/A	N/A	N/A			N/A	N/A	0	0%				
	Total Scheduled Services	486	100%	1892	100%	1517	100%	706	100%	236	100%	191	100%			300	100%	5328	100%				

4	4 Outcome Metrics	Medical	Nursing	Mental Health	Reentry Services	Dental/Oral Surgery	Specialty Clinic - On Island	Specialty Clinic - Off Island	Substance Use	Total
4.	.1 Percent completed	88%	93%	76%	86%	72%	92%	N/A	100%	86%

5	Unscheduled Services	N
5.1	Sick Call Completed	782

### VII. GRVC

1	CHS Intakes (New Jail Admission)	n
1.1	Completed CHS Intakes	0
1.2	Average time to completion once known to CHS (hours)	0.0

2	Referrals made to mental health services	n
2.1	Referrals made to mental health services	1
2.2	Referrals seen within 72 hours	1
2.3	% seen within 72 hours	100%

	Scheduled Services	Me	dical	Nur	sing	Mental	Health	Reentry	Services	Denta Sur	•	Specialty Isla	Clinic - On ınd	•	y Clinic - sland	Substa	nce Use	To	tal
	Service Outcomes	N	%	N	%	N	%	N	%	N	%	N	%	N	%	N	%	N	%
	Seen	296	66%	1795	65%	1361	83%	311	96%	155	49%	137	61%		•	28	100%	4083	71%
3	Refused & Verified	59	13%	96	3%	20	1%	0	0%	64	20%	37	16%			0	0%	276	5%
	Not Produced	89	20%	858	31%	259	16%	12	4%	99	31%	49	22%	] , ,		0	0%	1366	24%
	Rescheduled by CHS	2	0%	0	0%	6	0%	0	0%	0	0%	3	1%	On Summ	nary Page.	0	0%	11	0%
	Rescheduled by Hospital	N/A	N/A	N/A	N/A	N/A	N/A	N/A	N/A	N/A	N/A	N/A	N/A			N/A	N/A	0	0%
	Total Scheduled Services	446	100%	2749	100%	1646	100%	323	100%	318	100%	226	100%			28	100%	5736	100%

4	Outcome Metrics	Medical	Nursing	Mental Health	Reentry Services	Dental/Oral Surgery	Specialty Clinic - On Island	Specialty Clinic - Off Island	Substance Use	Total
4.	1 Percent completed	80%	69%	84%	96%	69%	77%	N/A	100%	76%

	5	Unscheduled Services	N
Ī	5.1	Sick Call Completed	790

### VIII. HOJC

1	CHS Intakes (New Jail Admission)	n
1.	Completed CHS Intakes	23
1.	Average time to completion once known to CHS (hours)	14.9

2	Referrals made to mental health services	n
2.1	Referrals made to mental health services	3
2.2	Referrals seen within 72 hours	0
2.3	% seen within 72 hours	0%

	Scheduled Services	Me	dical	Nur	sing	Mental	Health	Reentry	Services		ıl/Oral gery	Specialty Isla	Clinic - On and	-	y Clinic - sland	Substa	nce Use	То	tal		
	Service Outcomes	N	%	N	%	N	%	N	%	N	%	N	%	N	%	N	%	N	%		
	Seen	88	85%	50	96%	252	96%	192	100%	18	58%	0	0					0	0	600	94%
3	Refused & Verified	13	13%	1	2%	2	1%	0	0%	1	3%	0	0	0			0	0	17	3%	
	Not Produced	3	3%	1	2%	6	2%	0	0%	10	32%	0	0	]		0	0	20	3%		
	Rescheduled by CHS	0	0%	0	0%	2	1%	0	0%	2	6%	0	0	On Sumn	nary Page.	0	0	4	1%		
	Rescheduled by Hospital	N/A	N/A	N/A	N/A	N/A	N/A	N/A	N/A	N/A	N/A	N/A	N/A			N/A	N/A	0	0%		
	Total Scheduled Services	104	100%	52	100%	262	100%	192	100%	31	100%	0	0%			0	0%	641	100%		

4	Outcome Metrics	Medical	Nursing	Mental Health	Reentry Services	Dental/Oral Surgery	Specialty Clinic - On Island	Specialty Clinic - Off Island	Substance Use	Total
4.	1 Percent completed	97%	98%	97%	100%	61%		N/A		96%

5	Unscheduled Services	N
5.1	Sick Call Completed	104

### IX. MDC

	1	CHS Intakes (New Jail Admission)	n
		Completed CHS Intakes	467
Ī		Average time to completion once known to	4.8
		CHS (hours)	1.0

2	Referrals made to mental health services	n
2.1	Referrals made to mental health services	56
2.2	Referrals seen within 72 hours	43
2.3	% seen within 72 hours	77%

	Scheduled Services	Medical		Nursing		Mental Health		Reentry Services		Dental/Oral Surgery		Specialty Clinic - On Island		Specialty Clinic - Off Island		Substance Use		Total			
	Service Outcomes	N	%	N	%	N	%	N	%	N	%	N	%	N	%	N	%	N	%		
	Seen	158	76%	1592	77%	903	74%	267	74%	68	54%	180	60%	On Summary Page.				4	80%	3172	74%
3	Refused & Verified	26	13%	114	6%	64	5%	7	2%	1	1%	42	14%			1	20%	255	6%		
	Not Produced	23	11%	353	17%	243	20%	84	23%	57	45%	78	26%			0	0%	838	20%		
	Rescheduled by CHS	1	0%	1	0%	3	0%	1	0%	0	0%	2	1%			0	0%	8	0%		
	Rescheduled by Hospital	N/A	N/A	N/A	N/A	N/A	N/A	N/A	N/A	N/A	N/A	N/A	N/A			N/A	N/A	0	0%		
	Total Scheduled Services	208	100%	2060	100%	1213	100%	359	100%	126	100%	302	100%			5	100%	4273	100%		

4	1 Outcome Metrics	Medical	Nursing	Mental Health	Reentry Services	Dental/Oral Surgery	Specialty Clinic - On Island	Specialty Clinic - Off Island	Substance Use	Total
4.	1 Percent completed	88%	83%	80%	76%	55%	74%	N/A	100%	80%

5	Unscheduled Services	N
5.	Sick Call Completed	585

### X. NIC

1	CHS Intakes (New Jail Admission)	n
1.1	Completed CHS Intakes	0
1.2	Average time to completion once known to CHS (hours)	0.0

2	Referrals made to mental health services	n
2.1	Referrals made to mental health services	2
2.2	Referrals seen within 72 hours	2
2.3	% seen within 72 hours	100%

	Scheduled Services	Medical		Nursing		Mental Health		Reentry Services		Dental/Oral Surgery		Specialty Clinic - On Island		Specialty Clinic - Off Island		Substance Use		Total							
	Service Outcomes	N	%	N	%	N	%	N	%	N	%	N	%	N	%	N	%	N	%						
	Seen	264	61%	5179	96%	532	83%	118	88%	39	40%	408	77%	On Summary Page.								24	96%	6564	90%
3	Refused & Verified	124	29%	191	4%	30	5%	15	11%	35	36%	46	9%			0	0%	441	6%						
	Not Produced	43	10%	36	1%	76	12%	1	1%	23	24%	71	13%			1	4%	251	3%						
	Rescheduled by CHS	1	0%	3	0%	0	0%	0	0%	0	0%	7	1%			0	0%	11	0%						
	Rescheduled by Hospital	N/A	N/A	N/A	N/A	N/A	N/A	N/A	N/A	N/A	N/A	N/A	N/A			N/A	N/A	0	0%						
	Total Scheduled Services	432	100%	5409	100%	638	100%	134	100%	97	100%	532	100%			25	100%	7267	100%						

4	Outcome Metrics	Medical	Nursing	Mental Health	Reentry Services	Dental/Oral Surgery	Specialty Clinic - On Island	Specialty Clinic - Off Island	Substance Use	Total
4.	1 Percent completed	90%	99%	88%	99%	76%	85%	N/A	96%	96%

5	Unscheduled Services	N
5.1	Sick Call Completed	759

### XI. OBCC

	1	CHS Intakes (New Jail Admission)	n
		Completed CHS Intakes	0
Ī		Average time to completion once known to	0.0
		CHS (hours)	0.0

2	Referrals made to mental health services	n
2.1	Referrals made to mental health services	11
2.2	Referrals seen within 72 hours	11
2.3	% seen within 72 hours	100%

	Scheduled Services	Medical		Nursing		Mental Health		Reentry Services		Dental/Oral Surgery		Specialty Clinic - On Island		Specialty Clinic - Off Island		Substance Use		Total							
	Service Outcomes	N	%	N	%	N	%	N	%	N	%	N	%	N	%	N	%	N	%						
	Seen	436	65%	753	93%	1307	78%	264	89%	125	58%	143	72%	On Summary Page.								15	79%	3043	78%
3	Refused & Verified	59	9%	24	3%	32	2%	18	6%	22	10%	18	9%			0	0%	173	4%						
	Not Produced	143	21%	35	4%	279	17%	14	5%	65	30%	37	19%			3	16%	576	15%						
	Rescheduled by CHS	31	5%	0	0%	61	4%	0	0%	2	1%	1	1%			1	5%	96	2%						
	Rescheduled by Hospital	N/A	N/A	N/A	N/A	N/A	N/A	N/A	N/A	N/A	N/A	N/A	N/A			N/A	N/A	0	0%						
	Total Scheduled Services	669	100%	812	100%	1679	100%	296	100%	214	100%	199	100%			19	100%	3888	100%						

4	Outcome Metrics	Medical	Nursing	Mental Health	Reentry Services	Dental/Oral Surgery	Specialty Clinic - On Island	Specialty Clinic - Off Island	Substance Use	Total
4.	1 Percent completed	74%	96%	80%	95%	69%	81%	N/A	79%	83%

5	Unscheduled Services	N
5.:	Sick Call Completed	921

### XII. RMSC

1	CHS Intakes (New Jail Admission)	n
	Completed CHS Intakes	167
1.2	Average time to completion once known to CHS (hours)	10.3

2	Referrals made to mental health services	n
2.1	Referrals made to mental health services	84
2.2	Referrals seen within 72 hours	81
2.3	% seen within 72 hours	96%

	Scheduled Services	Me	dical	Nur	sing	Mental	Health	Reentry	Services		ıl/Oral gery	Specialty Isla	Clinic - On and		y Clinic - sland	Substa	nce Use	To	tal
	Service Outcomes	N	%	N	%	N	%	N	%	N	%	N	%	N	%	N	%	N	%
	Seen	763	70%	2470	86%	1741	83%	656	91%	178	64%	632	74%			300	100%	6740	82%
3	Refused & Verified	107	10%	114	4%	121	6%	4	1%	36	13%	57	7%			0	0%	439	5%
	Not Produced	210	19%	270	9%	236	11%	61	8%	60	22%	164	19%			0	0%	1001	12%
	Rescheduled by CHS	6	1%	2	0%	7	0%	0	0%	4	1%	4	0%	On Summ	nary Page.	0	0%	23	0%
	Rescheduled by Hospital	N/A	N/A	N/A	N/A	N/A	N/A	N/A	N/A	N/A	N/A	N/A	N/A			N/A	N/A	0	0%
	Total Scheduled Services	1086	100%	2856	100%	2105	100%	721	100%	278	100%	857	100%			300	100%	8203	100%

4	Outcome Metrics	Medical	Nursing	Mental Health	Reentry Services	Dental/Oral Surgery	Specialty Clinic - On Island	Specialty Clinic - Off Island	Substance Use	Total
4.	1 Percent completed	80%	90%	88%	92%	77%	80%	N/A	100%	88%

5	Unscheduled Services	N
5.1	Sick Call Completed	1090

### XIII. RNDC

1	CHS Intakes (New Jail Admission)	n
1.1	Completed CHS Intakes	181
1.2	Average time to completion once known to CHS (hours)	2.0

2	Referrals made to mental health services	n
2.1	Referrals made to mental health services	19
2.2	Referrals seen within 72 hours	16
2.3	% seen within 72 hours	84%

	Scheduled Services	Me	dical	Nur	sing	Mental	Health	Reentry	Services		ıl/Oral gery	Specialty Isla	Clinic - On and	•	y Clinic - sland	Substa	nce Use	To	tal
	Service Outcomes	N	%	N	%	N	%	N	%	N	%	N	%	N	%	N	%	N	%
	Seen	152	82%	631	84%	1181	61%	232	79%	115	65%	46	66%			14	100%	2371	70%
3	Refused & Verified	14	8%	27	4%	172	9%	30	10%	30	17%	19	27%	On Summary Page.		0	0%	292	9%
	Not Produced	12	6%	90	12%	514	27%	32	11%	27	15%	5	7%			0	0%	680	20%
	Rescheduled by CHS	8	4%	0	0%	55	3%	0	0%	4	2%	0	0%			0	0%	67	2%
	Rescheduled by Hospital	N/A	N/A	N/A	N/A	N/A	N/A	N/A	N/A	N/A	N/A	N/A	N/A			N/A	N/A	0	0%
	Total Scheduled Services	186	100%	748	100%	1922	100%	294	100%	176	100%	70	100%			14	100%	3410	100%

4	4 Outcome Metrics	Medical	Nursing	Mental Health	Reentry Services	Dental/Oral Surgery	Specialty Clinic - On Island	Specialty Clinic - Off Island	Substance Use	Total
4.	.1 Percent completed	89%	88%	70%	89%	82%	93%	N/A	100%	78%

5	Unscheduled Services	N
5.1	Sick Call Completed	377

### XIV. VCBC

1	CHS Intakes (New Jail Admission)	n
	Completed CHS Intakes	458
1.2	Average time to completion once known to CHS (hours)	4.1

2	Referrals made to mental health services	n
2.1	Referrals made to mental health services	68
2.2	Referrals seen within 72 hours	60
2.3	% seen within 72 hours	88%

	Scheduled Services	Me	dical	Nur	sing	Mental	Health	Reentry	Services		ıl/Oral gery	Specialty Isla	Clinic - On and	•	y Clinic - sland	Substa	nce Use	To	tal						
	Service Outcomes	N	%	N	%	N	%	N	%	N	%	N	%	N	%	N	%	N	%						
3	Seen	190	69%	698	86%	740	74%	182	95%	127	50%	127	56%	On Summary Page.								116	96%	2180	76%
	Refused & Verified	38	14%	96	12%	37	4%	1	1%	24	9%	44	19%			2	2%	242	8%						
	Not Produced	47	17%	18	2%	203	20%	8	4%	98	38%	56	25%			3	2%	433	15%						
	Rescheduled by CHS	2	1%	0	0%	16	2%	0	0%	7	3%	0	0%			0	0%	25	1%						
	Rescheduled by Hospital	N/A	N/A	N/A	N/A	N/A	N/A	N/A	N/A	N/A	N/A	N/A	N/A			N/A	N/A	0	0%						
	Total Scheduled Services	277	100%	812	100%	996	100%	191	100%	256	100%	227	100%			121	100%	2880	100%						

4	4 Outcome Metrics	Medical	Nursing	Mental Health	Reentry Services	Dental/Oral Surgery	Specialty Clinic - On Island	Specialty Clinic - Off Island	Substance Use	Total
4.	.1 Percent completed	82%	98%	78%	96%	59%	75%	N/A	98%	84%

5	Unscheduled Services	N
5.1	Sick Call Completed	704

### XV. WF

1	CHS Intakes (New Jail Admission)	n
1.1	Completed CHS Intakes	0
1.2	Average time to completion once known to CHS (hours)	0.0

2	Referrals made to mental health services	n
2.1	Referrals made to mental health services	1
2.2	Referrals seen within 72 hours	1
2.3	% seen within 72 hours	100%

	Scheduled Services	Me	dical	Nur	sing	Mental	Health	Reentry	Services		ıl/Oral gery	Specialty Isla	Clinic - On and		y Clinic - sland	Substa	nce Use	To	tal				
	Service Outcomes	N	%	N	%	N	%	N	%	N	%	N	%	N	%	N	%	N	%				
3	Seen	17	89%	413	100%	20	77%	3	100%	0	0	3	100%	On Summary Page.						1	100%	457	98%
	Refused & Verified	1	5%	0	0%	3	12%	0	0%	0	0	0	0%			0	0%	4	1%				
	Not Produced	0	0%	0	0%	1	4%	0	0%	0	0	0	0%			0	0%	1	0%				
	Rescheduled by CHS	1	5%	0	0%	2	8%	0	0%	0	0	0	0%			0	0%	3	1%				
	Rescheduled by Hospital	N/A	N/A	N/A	N/A	N/A	N/A	N/A	N/A	N/A	N/A	N/A	N/A			N/A	N/A	0	0%				
	Total Scheduled Services	19	100%	413	100%	26	100%	3	100%	0	0%	3	100%			1	100%	465	100%				

4	4 Outcome Metrics	Medical	Nursing	Mental Health	Reentry Services	Dental/Oral Surgery	Specialty Clinic - On Island	Specialty Clinic - Off Island	Substance Use	Total
4.	.1 Percent completed	95%	100%	88%	100%		100%	N/A	100%	99%

5	Unscheduled Services	N
5.1	Sick Call Completed	37

### Correctional Health Services

CHS Access Report Trend: CY19 Q3 (August'19 to September'19)

Version: 2/25/2020



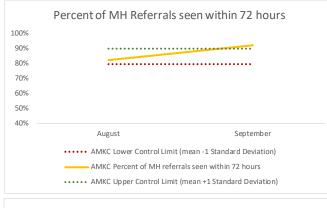
### I. Table of Content

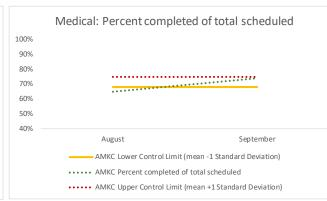
### Contents


I.	Table of Content	
	AMKC	
III.	BKDC	4
IV.	EMTC	
٧.	GRVC	6
VI.	HOJC	•••••
VII.	MDC	8
VIII.	NIC	9
	OBCC	
Х.	RMSC	1
XI.	RNDC	12
XII	VCBC	1
x III	WE	1/





### **AMKC**

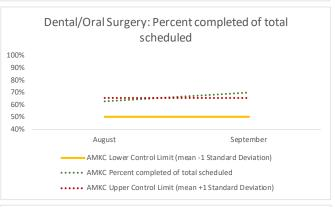


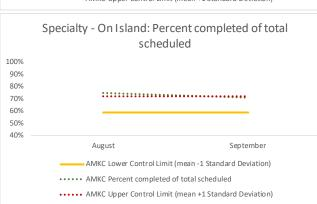


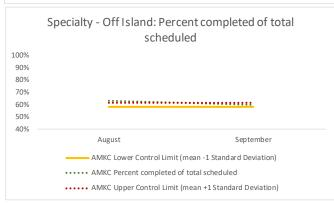







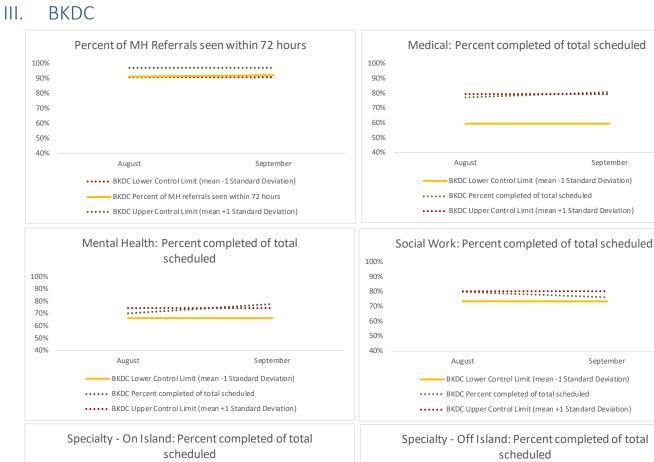


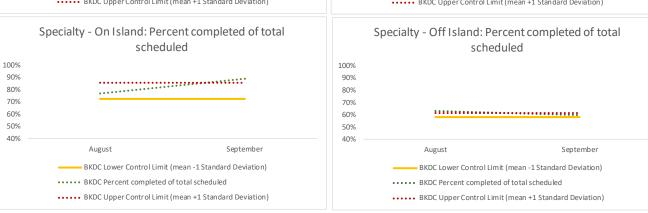





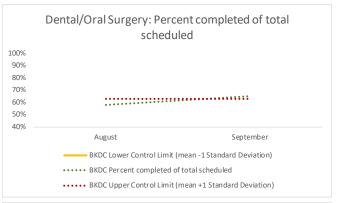


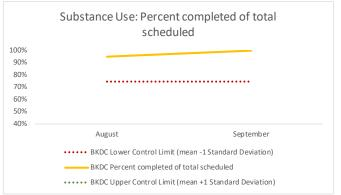






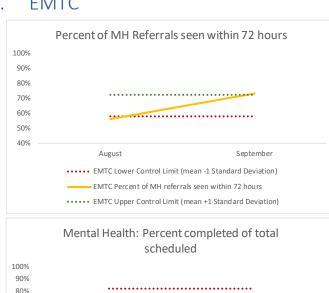








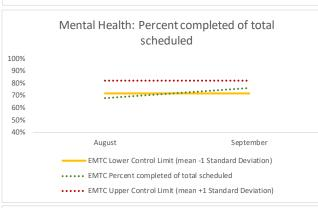


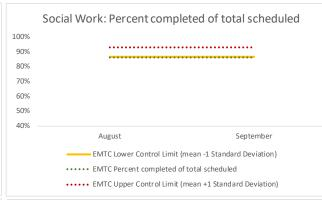
### IV. EMTC

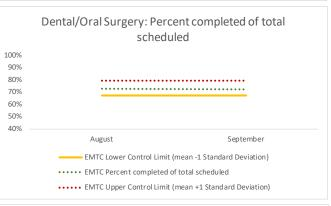















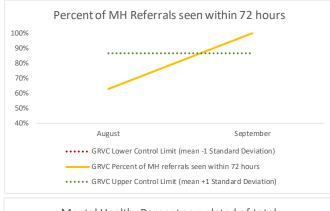


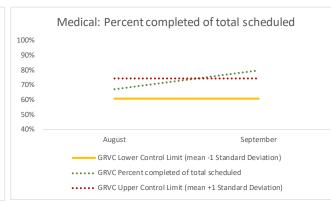


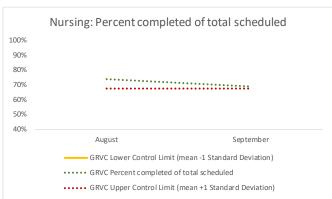


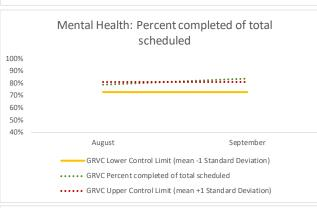


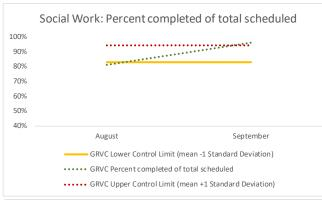
### GRVC

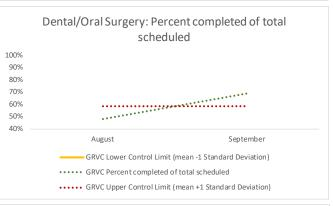


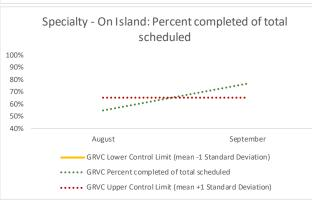


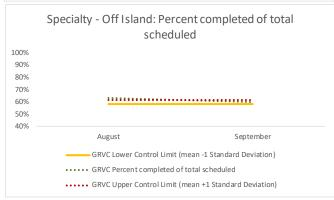


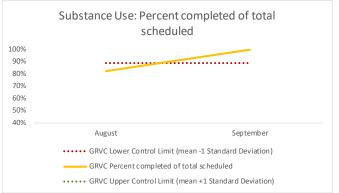










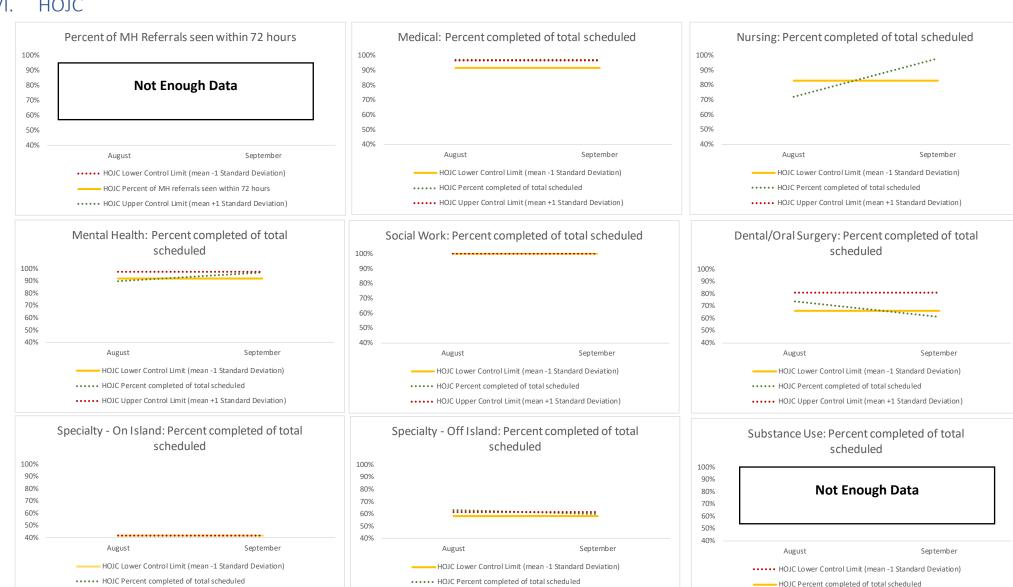




••••• HOJC Upper Control Limit (mean +1 Standard Deviation)

### HEALTH+ HEALTH+ Correctional Health Services

### VI. HOJC

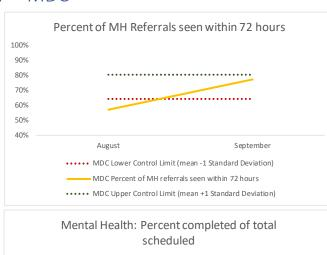


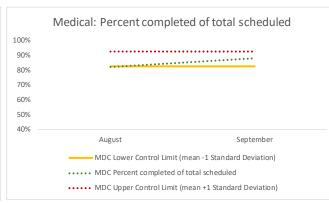
••••• HOJC Upper Control Limit (mean +1 Standard Deviation)


••••• HOJC Upper Control Limit (mean +1 Standard Deviation)

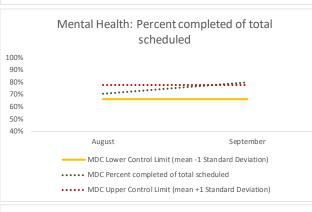


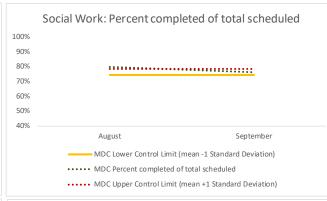
### VII. MDC

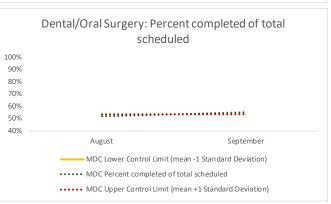


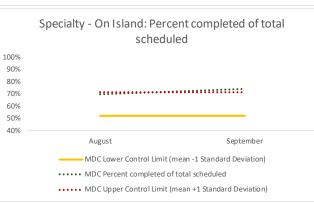




















••••• NIC Percent completed of total scheduled

••••• NIC Upper Control Limit (mean +1 Standard Deviation)

# HEALTH+ Correctional Health Services

VIII. NIC



· · · · · NIC Percent completed of total scheduled

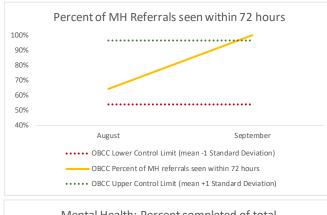
••••• NIC Upper Control Limit (mean +1 Standard Deviation)

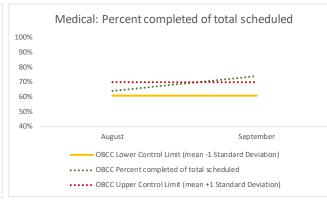
----- NIC Percent completed of total scheduled


••••• NIC Upper Control Limit (mean +1 Standard Deviation)




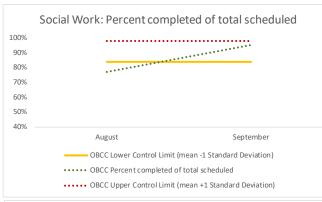
### IX. OBCC




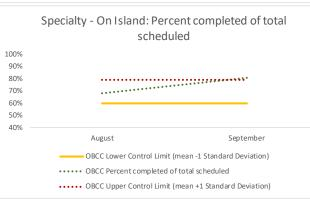





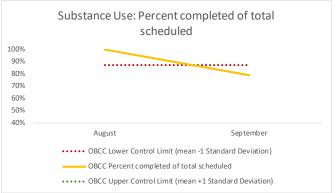














••••• RMSC Upper Control Limit (mean +1 Standard Deviation)

### HEALTH+ HEALTH+ Correctional Health Services

### X. RMSC

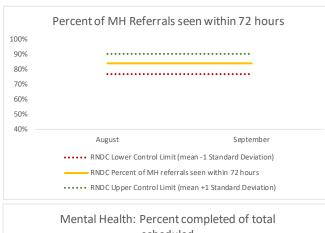


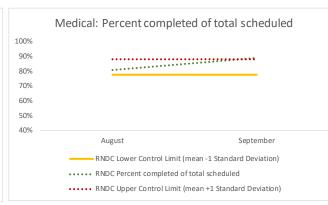
••••• RMSC Upper Control Limit (mean +1 Standard Deviation)


••••• RMSC Upper Control Limit (mean +1 Standard Deviation)

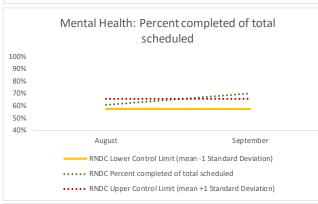


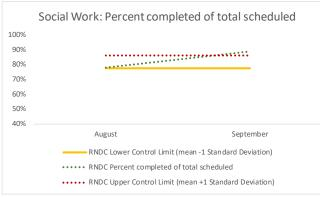
### XI. RNDC

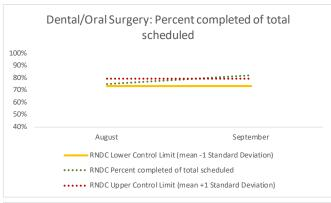


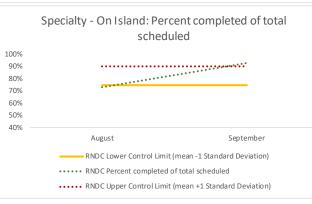


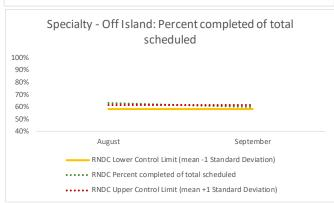













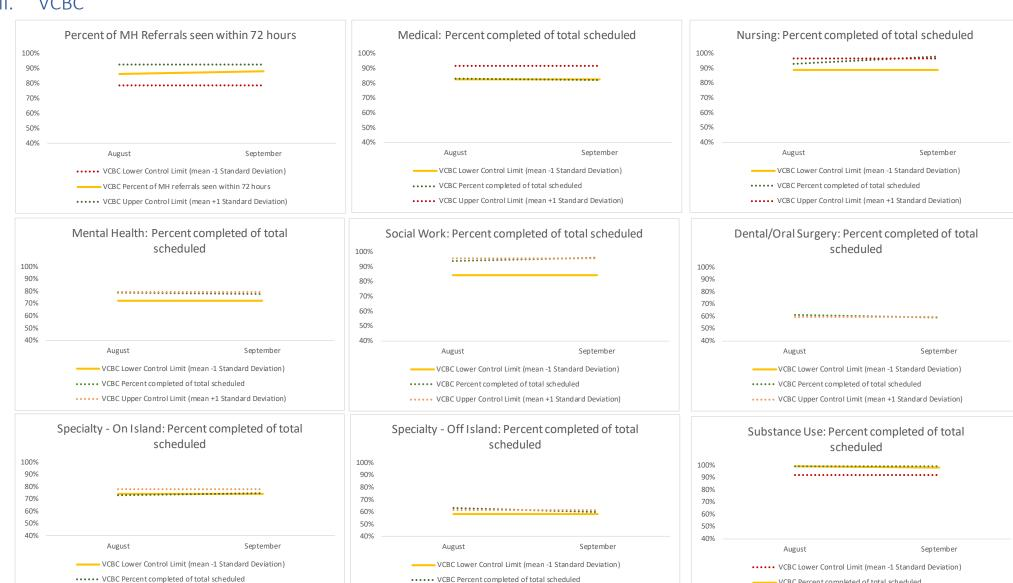




••••• VCBC Upper Control Limit (mean +1 Standard Deviation)

### HEALTH+ HEALTH+ Correctional Health Services

### XII. VCBC



••••• VCBC Percent completed of total scheduled

· · · · · VCBC Upper Control Limit (mean +1 Standard Deviation)

VCBC Percent completed of total scheduled

••••• VCBC Upper Control Limit (mean +1 Standard Deviation)



XIII. WF

