

Information current as of 6/30/2024





Investment Objective

The investment objective of the Equity Index Fund is to replicate the return of the Standard & Poor's (S&P) 500 Index. The Equity Index Fund offers participants exposure to the stocks of large corporations through a passive investment vehicle. Returns on large cap equities have historically exceeded inflation, but with substantial volatility over short and even intermediate holding periods (risk as measured by standard deviation).

Investment Guidelines

The Equity Index Fund will invest in a portfolio of equity securities of companies listed on the U. S. securities exchanges that replicates the composition and characteristics of the S&P 500 Index.

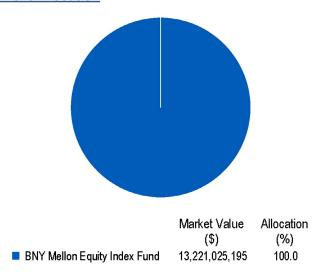
Fees: NYCDCP Fee versus Institutional Fund Fee

NYCDCP Equity Index Fund 0.04% Institutional Median Equity Index Fund 0.07%

Investment Managers

The Equity Index Fund is comprised of the following manager: BNY Mellon

Current Allocation



Comparative Performance

After Fee Cumulative Returns Ending June 30, 2024

	1 Quarter	1 Year	2 Years	3 Years	4 Years	5 Years	6 Years	7 Years	10 Years	Since Inception	Inception Date
Equity Index Fund	4.3	24.5	22.1	10.0	17.0	15.1	14.3	14.3	12.9	10.0	01/01/1996
S&P 500	4.3	24.6	22.0	10.0	17.0	15.0	14.3	14.3	12.9	10.0	
Equity Index Fund Rank	42	55	52	21	21	37	37	43	38	31	

After Fee Year-to-Date and Annual Returns June 30, 2024

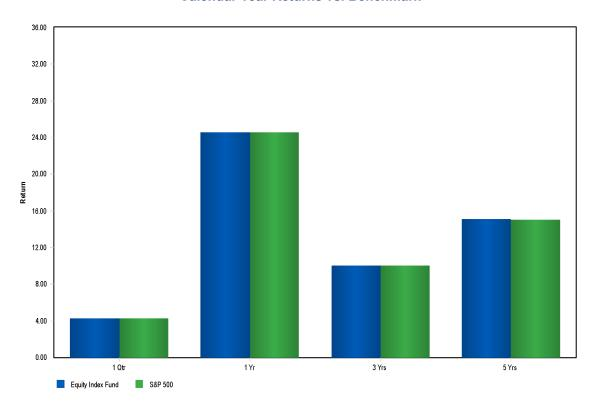
	YTD	2023	2022	2021	2020	2019	2018	2017	2016
Equity Index Fund	15.3	26.3	-18.1	28.8	18.5	31.7	-4.4	21.8	12.0
S&P 500	15.3	26.3	-18.1	28.7	18.4	31.5	-4.4	21.8	12.0
Equity Index Fund Rank	49	52	41	17	57	42	51	57	26

Additional Information

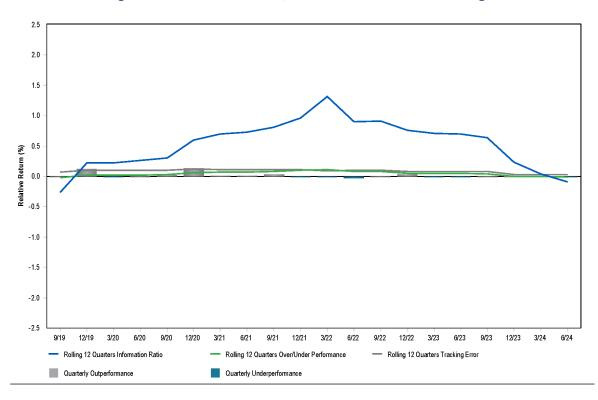
Information current as of 6/30/2024



Calendar Year Returns vs. Benchmark



Rolling Three Year Performance, Information Ratio and Tracking Error

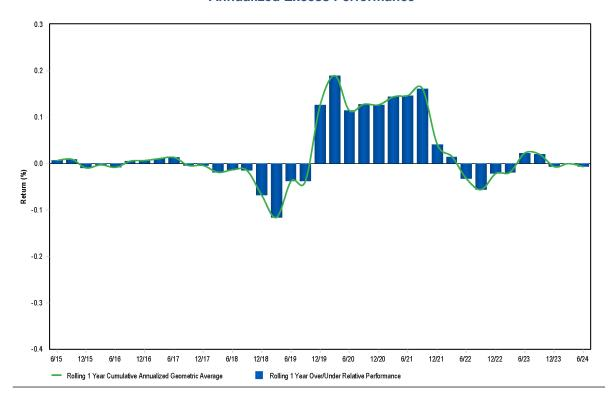




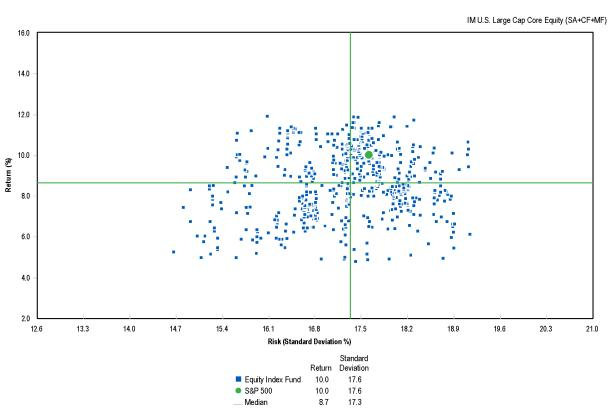




Annualized Excess Performance



Annualized Return vs. Annualized Standard Deviation - 3 Years Ending June 30, 2024



The above analysis shows the portfolio risk (measured by standard deviation) vs. the portfolio return.



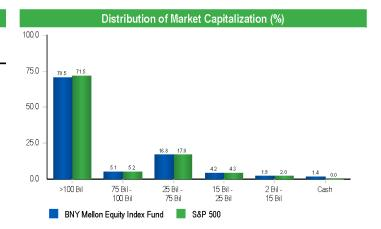
nycdcp

Information current as of 6/30/2024

Top Ten Equity Holdings						
	Portfolio Weight (%)	Benchmark Weight (%)	Active Weight (%)	Quarterly Return (%)		
Microsoft Corp	7.14	7.25	-0.11	6.42		
NVIDIA Corporation	6.53	6.63	-0.10	36.74		
Apple Inc	6.53	6.62	-0.09	22.99		
Amazon.com Inc	3.81	3.86	-0.05	7.13		
Meta Platforms Inc	2.38	2.41	-0.03	3.94		
Google Inc [A]	2.30	2.33	-0.03	20.82		
Alphabet Inc	1.93	1.96	-0.03	20.60		
Berkshire Hathaway Inc	1.58	1.61	-0.03	-3.26		
Eli Lilly and Co	1.55	1.58	-0.03	16.57		
Broadcom Inc	1.50	1.53	-0.03	21.53		
% of Portfolio	35.25	35.78	-0.53			

	Portfolio	Benchmark
Number of Stocks	506	503
Wtd. Avg. Mkt. Cap (\$)	984,818,607,842	999,084,750,488
Median Mkt. Cap (\$)	34,676,371,915	34,741,878,580
Price/Earnings ratio	27.1	27.1
Price/Book ratio	5.0	5.0
Return on Equity (%)	9.4	9.4
Current Yield (%)	1.4	1.4
Beta (5 Years, Monthly)	1.0	1.0
R-Squared (5 Years, Monthly)	1.0	1.0

Sector Allocation					
Sector	Portfolio Weight (%)	Benchmark Weight (%)			
Communication Services	9.2	9.3			
Consumer Discretionary	9.8	10.0			
Consumer Staples	5.7	5.8			
Energy	3.6	3.6			
Financials	12.2	12.4			
Health Care	11.6	11.7			
Industrials	8.0	8.1			
Information Technology	32.0	32.4			
Materials	2.1	2.2			
Real Estate	2.1	2.2			
Utilities	2.2	2.3			
Total	98.6	100.0			



Disclaimer

The past performance of this Fund does not guarantee future results. Historical returns may reflect the performance of previous managers and allocations of the fund.

The Fund described in this Investment Profile is not FDIC insured; is not a deposit or obligation of, nor guaranteed by, any financial institution; and is not guaranteed by the New York City Deferred Compensation Plan ("Plan") or any federal, state or local government agency.

The Plan cannot offer investment, financial, tax or legal advice or make investment recommendations. The Plan regularly evaluates the performance of its investment managers and may change managers at any time. Please consider the investment objectives, risks, fees and expenses carefully before investing. The Plan's investments are in separate account vehicles, not in mutual funds. The Plan's funds are not listed in the newspaper; rather the daily net asset values are available on the Plan's website.